MÜLLER-BBM

Müller-BBM GmbH Robert-Koch-Str. 11 82152 Planegg bei München

Telephone +49(89)85602 0 Telefax +49(89)85602 111

www.MuellerBBM.de

M. Eng. Philipp Meistring Telephone +49(89)85602 228 Philipp.Meistring@mbbm.com

2011-12-22 M76176/04 MSG/STEG

Curtain SISTO gathered (fabric addition 100 %) Manufacturer Delius

Measurement of sound absorption in a reverberation room according to EN ISO 354

Test Report No. M76176/04

Client:

Consultant:

Date of report:

Translated version:

Delivery date of test object:

Date of test:

Total number of pages:

Delius GmbH Goldstraße 16 – 18 33602 Bielefeld Germany

M. Eng. Philipp Meistring Jan-Lieven Moll

2011-12-22

2018-06-27

2011-12-21

2011-12-21

In total 11 pages thereof 5 pages text, 1 page Appendix A, 1 page Appendix B and 4 pages Appendix C.

Müller-BBM GmbH HRB Munich 86143 VAT Reg. No. DE812167190

Managing directors: Joachim Bittner, Walter Grotz, Dr. Carl-Christian Hantschk, Dr. Alexander Ropertz, Stefan Schierer, Elmar Schröder

Table of contents

1	Task	3
2	Basis	3
3	Test objects and measurement conditions	3
4	Execution of the measurements	4
5	Evaluation	4
6	Measurement results	5
7	Remarks	5

Appendix A:	Test certificate
Appendix B:	Figures
Appendix C:	Description of test method, test facility and test equipment

1 Task

On behalf of the company Delius GmbH, in 33602 Bielefeld, Germany, the sound absorption of a curtain fabric (gathered with fabric addition of 100%) of type SISTO was to be determined by measurements in the reverberation room according to EN ISO 354 [1]. The fabric was arranged with a distance to the reflecting wall of 100 mm (mounting type G-100).

The results are to be evaluated according to EN ISO 11654 [2] and ASTM C 423-09a [4].

2 Basis

This test report is based on the following documents:

- [1] EN ISO 354 "Acoustics Measurement of the sound absorption in a reverberation room." 2003
- [2] EN ISO 11654 "Acoustics Sound absorbers for use in buildings Rating of sound absorption." 1997
- [3] ISO 9613-1 "Acoustics; Attenuation of sound during propagation outdoors; part 1: calculation of the absorption of sound by the atmosphere." 1993
- [4] ASTM C 423-09a "Standard Test Method for Sound Absorption and Sound Absorption Coefficients by the Reverberation Room Method. Revision: 09a." 2009

3 Test objects and measurement conditions

3.1 Measurement conditions

According to the client's specification the test assembly was effected according to EN ISO 354 [1], section 6.2.1 and Appendix B mounting type G-100.

Test objects were assembled in the reverberation room by employees of the testing laboratory.

3.2 Test objects

The tested material is described as follows:

- curtain fabric SISTO, article No. 29443, color No. 2551 (manufacturer's specification)
- material: 100 % Polyester FR
- thickness *t* = 0.56 mm
- area specific mass $m'' = 300 \text{ g/m}^2$ (manufacturer's specification)
- air flow resistance acc. to EN 29053: R_s = 673 Pa · s/m

Thickness and air flow resistance were determined by the testing laboratory. The measurement of the air flow resistance was effected according to EN 29053.

The construction in mounting type G-100 according to EN ISO 354 [1] consisted of one curtain with the dimensions width x height = 7000 mm x 3000 mm. Factory-provided the curtain had a bottom hem of 10 cm, lateral hems of each 2 cm and universal curtain tape at the top.

By means of magnets the gathered curtain (fabric addition of 100 %) was fixed on a metal rail (angle profile 50 mm x 50 mm) directly underneath the ceiling of the reverberation room.

There was no lateral enclosing frame. The test surface was dimensioned width x height = 3450 mm x 2950 mm (starting at the lower edge of the metal rail).

Further information on the test build-ups are presented in the test certificate in Appendix A and the figures in Appendix B.

4 Execution of the measurements

The measurements were effected according to EN ISO 354 [1].

The test method, the test facility and the test equipment used are described in Appendix C.

5 Evaluation

The sound absorption coefficient α_S was determined in one third-octave bands between 100 Hz and 5000 Hz according to EN ISO 354 [1].

In addition to the sound absorption coefficients the following characteristic values were determined according to EN ISO 11654 [2]:

- Practical sound absorption coefficient α_p in octave bands
- Weighted sound absorption coefficient α_w as single value
- The weighted sound absorption coefficient α_w is determined from the practical sound absorption coefficients α_p in the octave bands of 250 Hz to 4000 Hz.

According to ASTM C 423-09a [4] the following characteristic values were determined:

- noise reduction coefficient NRC as single value:

Arithmetical mean value of the sound absorption coefficients in the four onethird-octave-bands 250 Hz, 500 Hz, 1000 Hz and 2000 Hz; mean value rounded to 0.05

- sound absorption average SAA as single value:

Arithmetical mean value of the sound absorption coefficients in the twelve onethird-octave-bands between 200 Hz and 2500 Hz; mean value rounded to 0.01

6 Measurement results

The sound absorption coefficients α_s in one third-octave bands, the practical sound absorption coefficients α_p in octave bands and the single values (α_w , *NRC* and *SAA*) are indicated in the test certificate in Appendix A.

7 Remarks

The test results exclusively refer to the conditions on the day of measurements.

Ph. Mistra

M. Eng. Philipp Meistring

This test report may only be published, shown or copied as a whole, including its appendices. The publishing of excerpts is only possible with prior consent of Müller-BBM.



Durch die DAkkS Deutsche Akkreditierungsstelle GmbH nach DIN EN ISO/IEC 17025 akkreditiertes Prüflaboratorium. Die Akkreditierung gilt für die in der Urkunde aufgeführten Prüfverfahren.

(state of accreditation at time of English translation 2018-06)

Sound absorption coefficient ISO 354 Measurement of sound absorption in reverberation rooms

Client: Delius GmbH, Goldstraße 16 - 18, 33602 Bielefeld, Germany Curtain fabric SISTO. Test specimen:

mounting type G-100, gathered with 100% fabric addition

Curtain fabric:

- manufacturer Delius
- curtain fabric type SISTO, article No. 29443, color 2551
- material 100 % polyester FR
- area specific mass m" = 300 g/m² (manufacturer's specification)
- airflow resistance R_S = 673 Pa s/m
- thickness t = 0.56 mm

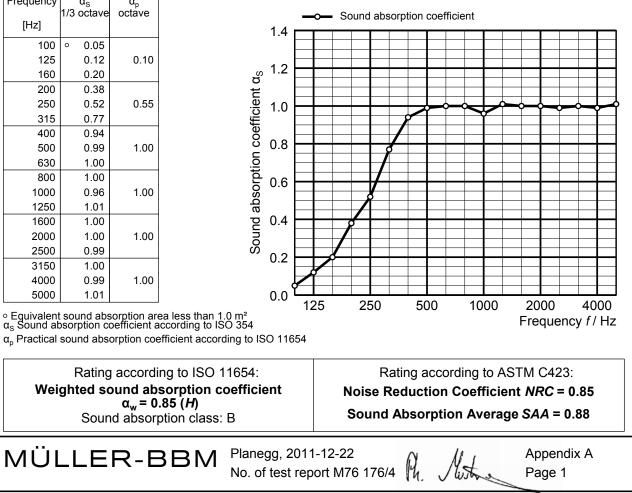
Test arrangement:

- mounting type G-100 acc. to EN ISO 354, test arrangement without enclosing frame
- one curtain: width x height = 7000 mm x 3000 mm, 10 cm hemmed
- gathered (100 % fabric addition)
- fixed on a metal rail (height 50 mm) at the ceiling of the reverberation room
- wall distance: 100 mm
- test surface: width x height = 3450 mm x 2950 mm (starting at the lower edge of the metal rail)


Room: E
Volume: 199.60 m ³
Size: 10.18 m ²
Date of test: 2011-12-21

Requency [Hz] as 1/3 octave ap octave 1Hz 0.05 octave 100 0.05 octave 125 0.12 0.10 160 0.20 octave 200 0.38 octave 200 0.38 octave 200 0.38 octave 200 0.38 octave 200 0.52 0.55 315 0.77 octave 400 0.94 octave 500 0.99 1.00 630 1.00 octave 1000 0.96 1.00 1250 1.01 octave 1600 1.00 octave 2000 1.00 octave 2000 0.99 1.00 2000 1.00 octave 3150 1.00 octave			
[Hz] · 100 ° 0.05 125 0.12 0.10 160 0.20 0.38 250 0.52 0.55 315 0.77	Frequency	α _s	
125 0.12 0.10 160 0.20 200 0.38 250 0.52 0.55 315 0.77 400 0.94 500 0.99 1.00 630 1.00 1000 0.96 1.00 1250 1.01 1.00 1600 1.00 2000 1.00 2500 0.99 3150 1.00	[Hz]	1/3 octave	octave
160 0.20 200 0.38 250 0.52 315 0.77 400 0.94 500 0.99 630 1.00 800 1.00 1000 0.96 1250 1.01 1600 1.00 2500 0.99 3150 1.00	100	° 0.05	
200 0.38 250 0.52 0.55 315 0.77 400 0.94 500 0.99 1.00 630 1.00 800 1.00 1000 0.96 1.00 1250 1.01 1600 1.00 2000 1.00 2500 0.99 3150 1.00	125	0.12	0.10
250 0.52 0.55 315 0.77	160	0.20	
315 0.77 400 0.94 500 0.99 1.00 1.00 630 1.00 1000 0.96 1.00 1.00 1250 1.01 1600 1.00 2000 1.00 2500 0.99 3150 1.00	200	0.38	
400 0.94 500 0.99 1.00 630 1.00 800 1.00 1000 0.96 1.00 1250 1.01 1.00 2000 1.00 1.00 2500 0.99 3150 1.00	250	0.52	0.55
500 0.99 1.00 630 1.00 800 1.00 1000 0.96 1250 1.01 1600 1.00 2000 1.00 2500 0.99 3150 1.00	315	0.77	
630 1.00 800 1.00 1000 0.96 1250 1.01 1600 1.00 2000 1.00 2500 0.99 3150 1.00	400	0.94	
800 1.00 1000 0.96 1.00 1250 1.01 1.00 1600 1.00 2000 1.00 2500 0.99 3150 1.00	500	0.99	1.00
1000 0.96 1.00 1250 1.01 1.00 1600 1.00 1.00 2000 1.00 1.00 2500 0.99 1.00 3150 1.00 1.00	630	1.00	
1250 1.01 1600 1.00 2000 1.00 2500 0.99 3150 1.00	800	1.00	
1600 1.00 2000 1.00 1.00 2500 0.99 3150 1.00	1000	0.96	1.00
2000 1.00 1.00 2500 0.99 1.00 3150 1.00 1.00	1250	1.01	
2500 0.99 3150 1.00	1600	1.00	
3150 1.00	2000	1.00	1.00
	2500	0.99	
	3150	1.00	
4000 0.99 1.00	4000	0.99	1.00
5000 1.01	5000	1.01	

	θ [°C]	r. h. [%]	B [kPa]
without specimen	18.4	39.2	95.3
with specimen	18.6	38.1	95.3



MÜLLER-BBM



Curtain fabric SISTO with 100 % fabric addition, Manufacturer Delius

Figure B.1. Test arrangement in the reverberation room (frontal view).



Figure B.1. Test arrangement in the reverberation room (diagonal view).

Description of the test procedure for the determination of the sound absorption in a reverberation room

1 Measurand

The sound absorption coefficient α of the test object was determined. For this purpose the mean value of the reverberation time in the reverberation room with and without the test object was measured. The sound absorption coefficient was calculated using the following equation:

$$\alpha_{S} = \frac{A_{T}}{S}$$

$$A_{T} = 55,3 V \left(\frac{1}{c_{2}T_{2}} - \frac{1}{c_{1}T_{1}} \right) - 4 V (m_{2} - m_{1})$$

With:

- α_{S} sound absorption coefficient
- $A_{\rm T}$ equivalent sound absorption area of the test object in m²
- S area covered by the test object in m²
- *V* volume of the reverberation room in m³
- c1 propagation speed of sound in air in the reverberation room without test object in m/s
- c₂ propagation speed of sound in air in the reverberation room with test object in m/s
- T_1 reverberation time in the reverberation room without test object in s
- T_2 reverberation time in the reverberation room with test object in s
- m_1 power attenuation coefficient in the reverberation room without test object in m⁻¹
- m_2 power attenuation coefficient in the reverberation room with test object in m⁻¹

As area of the test object the area covered by the test object was used.

The different dissipation during the sound propagation in the air was taken into account according to paragraph 8.1.2 of EN ISO 354 [1]. The power attenuation coefficients were calculated according to ISO 9613-1 [3]. The climatic conditions during the measurements are indicated in the test certificates.

Information on the repeatability and reproducibility of the test procedure are given in EN ISO 354 [1].

2 Test procedure

2.1 Description of the reverberation room

The reverberation room complies with the requirements according to EN ISO 354 [1]. The reverberation room has a volume of $V = 199.6 \text{ m}^3$ and a surface of $S = 216 \text{ m}^2$.

Six omni-directional microphones and four loudspeakers were installed in the reverberation room.

In order to improve the diffusivity, six composite sheet metal boards dimensioned 1.2 m x 2.4 m and six composite sheet metal boards dimensioned 1.2 m x 1.2 m were suspended curved and irregularly.

Figure C.1 shows the drawings of the reverberation room.

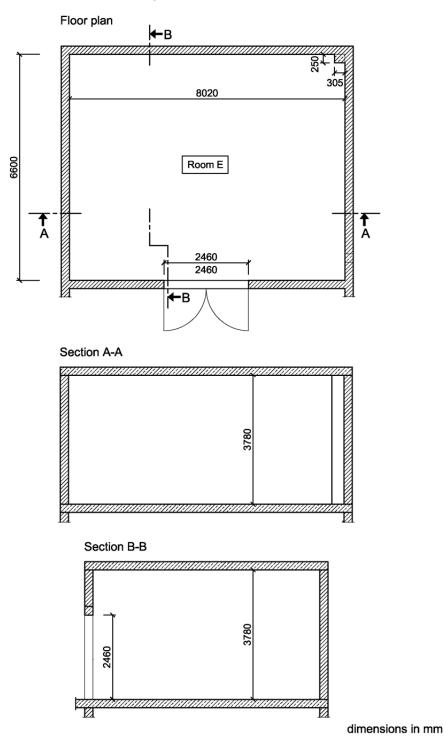


Figure C.1. Plan view and sections of the reverberation room.

2.2 Measurement of reverberation time

The determination of the impulse responses were carried out according to the indirect method. In all tests, a sinusoidal sweep with pink noise spectrum was used as test signal. In the reverberation room with and without test objects each 24 independent combinations of loudspeakers and microphones were measured. The reverberation time was evaluated according to EN ISO 354 [1], using a linear regression for the calculation of the reverberation time T_{20} from the level of the backward integrated impulse response.

The determined reverberation times are indicated in Table C.1.

Frequency	Reverberation time <i>T</i> / s			
f / Hz	<i>T</i> ₁ (without test object)	T ₂ (with test object)		
100	4.91	4.58		
125	4.76	4.03		
160	5.04	3.82		
200	5.35	3.24		
250	5.06	2.75		
315	5.13	2.29		
400	5.46	2.09		
500	5.50	2.02		
630	5.40	2.00		
800	5.32	1.99		
1000	5.44	2.05		
1250	5.47	2.00		
1600	5.16	1.96		
2000	4.60	1.88		
2500	3.89	1.75		
3150	3.12	1.57		
4000	4000 2.36 1.35			
5000	1.77	1.12		

Table C.1. Reverberation times without and with test object.

2.3 List of test equipment

The test equipment used is listed in Table C.2.

Table C.2. List of test equipment.

Name	Manufacturer	Туре	Serial-No.
AD-/DA-converter	RME	Multiface II	22460388
Amplifier	APart	Champ One	09070394
Dodecahedron	Müller-BBM	DOD130B	265201
Dodecahedron	Müller-BBM	DOD130B	265202
Dodecahedron	Müller-BBM	DOD130B	265203
Dodecahedron	Müller-BBM	DOD130B	265204
Microphone	Microtech	M360	1783
Microphone	Microtech	M360	1785
Microphone	Microtech	M360	1786
Microphone	Microtech	M360	1787
Microphone	Microtech	M360	1788
Microphone	Microtech	M360	1789
Hygro-/Thermometer	Testo	Saveris H1E	01554624
Barometer	Lufft	Opus 10	030.0910.0003.9. 4.1.30
Software for measurement and evaluation	Müller-BBM	Bau 4	Version 1.6/ Version 1.11